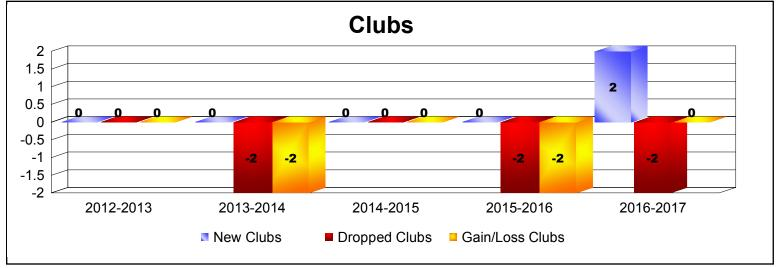
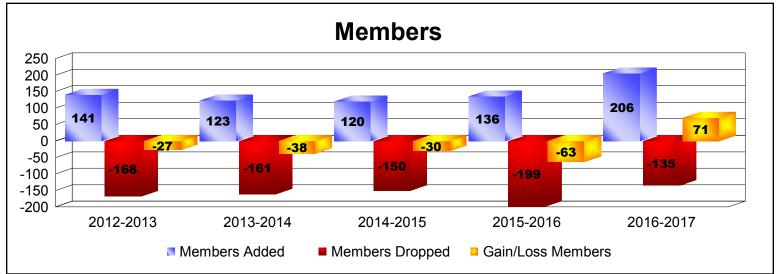
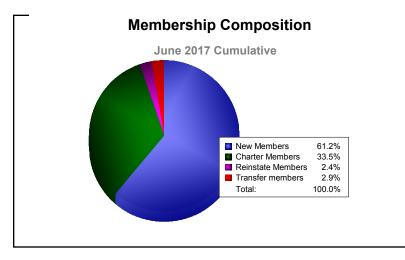
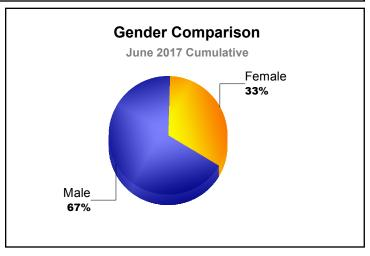
District 26 M5 As of June 2017 Cumulative

Year	New Clubs	Dropped Clubs	Gain/ Loss Clubs	New Members	Charter Members	Reinstate Members	Transfer Members	Total Member Added	Total Members Dropped	Gain/ Loss Members
2012-2013	0	0	0	117	1	8	15	141	-168	-27
2013-2014	0	-2	-2	107	1	4	11	123	-161	-38
2014-2015	0	0	0	106	3	6	5	120	-150	-30
2015-2016	0	-2	-2	102	5	6	23	136	-199	-63
2016-2017	2	-2	0	126	69	5	6	206	-135	71
Average	0	-1	-1	112	16	6	12	145	-163	-17









MBR0065 Page 1 of 1 7/21/2017 12:51:07PM